

WL93 SM93

Omnidirectional Condenser Lavalier Microphone

Online user guide for WL93 and SM93 omnidirectional lavalier microphones. Version: 2 (2019-L)

Table of Contents

WL93 SM93Omnidirectional Condenser Lavalier Micro-	
phone	3
General Description	3
FEATURES	3
VARIATIONS	4
CONNECTIONS	4
MOUNTING THE MICROPHONE	4
MOUNTING THE SM93 PREAMPLIFIER	5
WINDSCREENS	5
POWERING THE SM93 PREAMPLIFIER	5
SM93 PREAMPLIFIER IMPEDANCE	5

USING OTHER PREAMPLIFIERS OR BODY-PACKS 5 Specifications 6 WL93 Specifications 6 7 SM93 Specifications **Furnished Accessories** 10 **Optional Accessories** 11 Certifications 11 Eligible to bear CE Marking. Conforms to European EMC Directive 89/336/EEC. Meets applicable tests and performance criteria in European Standard EN55103 (1996) parts 1 and 2, for residential (E1) and light industrial (E2) environments. The CE Declaration of Conformity can be obtained from: www.shure.com/europe/compliance Authorized European representative: Shure Europe GmbH Headquarters Europe, Middle East & Africa Department: EMEA Approval Jakob-Dieffenbacher-Str. 12 75031 Eppingen, Germany Phone: +49-7262-92 49 0 Fax:

+49-7262-92 49 11 4 Email: info@shure.de


11

WL93 SM93 Omnidirectional Condenser Lavalier Microphone

General Description

Shure Model WL93 and SM93 Microphones are omnidirectional, subminiature, lavalier electret condenser microphones. Their visually unobtrusive design and tailored frequency response make them ideal for body-worn applications in TV broadcasting, theater, and sound reinforcement. Both the Model WL93 and the SM93 feature a small microphone element that provides full, clear sound comparable to that of much larger microphones.

The WL93, intended for wireless use, connects directly to a Shure wireless body-pack transmitter. The SM93, intended for wired applications, includes a preamplifier assembly for connection to three-pin professional (XLR) audio connectors. The SM93 requires phantom power, and operates over a range of 11 to 52 Vdc, covering both DIN and IEC phantom power standards.



FEATURES

- Subminiature lavalier design; ideal size for theater, television broadcasting, video, film, and sound reinforcement
- Small, inconspicuous mounting hardware
- · Full, clear sound comparable to larger microphones

- Smooth extended frequency response with presence rise specially tailored for chest-worn microphone operation
- · Controlled low-frequency rolloff reduces low-frequency clothing and room noise
- Low distortion, wide dynamic range
- Uniform omnidirectional polar pattern
- Preamplifier assembly (SM93) can be pocketed, strapped to the body, or clipped to belt or waistband
- Wide-range phantom powering (SM93) accepts all commonly used voltages

VARIATIONS

Version	Cable	Color	
WL93	1.2 m (4 ft)		
SM93	¹ 1.2 m (4 ft.)	Black matte microphone and cable with black accessories	
WL93-6	1.8 m (6 ft.)		
WL93T	1.2 m (4 ft.)	Tan matte microphone and cable with tan acces- sories	
WL93-6T	1.8 m (6 ft.)		

CONNECTIONS

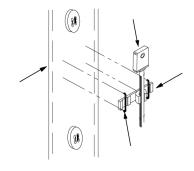
Connect the male, four-pin miniature connector (TA4M) at the end of the 93 microphone cable to the supplied preamplifier (SM93) or to a Shure wireless body-pack (WL93).

NOTE: Do not connect the 93 microphone directly to a mixer without using the supplied preamplifier or body-pack.

MOUNTING THE MICROPHONE

The tie clips and mounting bracket provided with the WL93 and SM93 allow the user to wear the microphone in a variety of ways. To achieve optimum pickup, attach the microphone to the user's chest. You can also obtain high-quality sound when the microphone is worn in the hair, sewn into clothing, or attached to an acoustic instrument such as a guitar.

- Tie Clip. A spring-loaded clasp attaches easily to a necktie, lapel, blouse, or shirt. Snap the microphone into the clip's
 mounting bracket and attach the clip to an article of clothing. The dual tie clip supplied with the SM93 provides simultaneous mounting of two microphones.
- Sew-On Bracket. Sew the supplied sew-on mounting bracket directly to a garment (Figure 1). Use dark or light thread as necessary to match the color of the bracket.



SEW-ON MOUNTING

MOUNTING THE SM93 PREAMPLIFIER

Use the spring-loaded belt clip to hold the amplifier to a belt, skirt or trouser waistband, or inside pocket.

WINDSCREENS

An acoustic foam windscreen is supplied to help reduce undesirable wind noise associated with outdoor miking.

POWERING THE SM93 PREAMPLIFIER

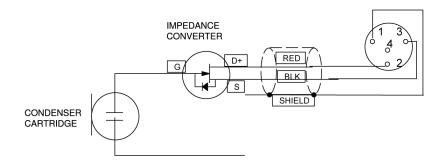
Power the preamplifier supplied with the SM93 using any phantom supply providing 11 to 52 Vdc, such as the Shure Model PS1A Power Supply.

SM93 PREAMPLIFIER IMPEDANCE

Use a minimum load impedance of 800 Ω or greater for maximum signal handling and minimum distortion. Load as low as 150 Ω can be used, but a reduction in output clipping level will result. Note that the power supply itself may add loading (3300 Ω in the Shure PS1A) to the microphone.

USING OTHER PREAMPLIFIERS OR BODY-PACKS

If connecting the 93 microphone to anything OTHER than a Shure wireless body-pack or the preamplifier supplied with the SM93, make sure it provides a regulated +5 Vdc source (40 µA minimum) at pin 2 of the microphone connector, as shown in "MICROPHONE WIRING DIAGRAM" Figure.



MICROPHONE WIRING DIAGRAM

Specifications

WL93 Specifications

Type Condenser (electret bias)

Frequency Response 50 to 20,000 Hz

Polar Pattern Omnidirectional, uniform with frequency

Output Impedance 3000 Ω

Sensitivity open circuit voltage: -38 dBV/Pa(13 mV)

Clipping Level at 1 kHz 0.25 V at 120 dB

Maximum SPL 120 dB

Dynamic Range (Maximum SPL, A-weighted) 102 dB

Self Noise 18 dB typical , A-Weighted Signal-to-Noise Ratio

76 dB at 94 dB SPL (IEC 651)

Polarity

Positive pressure on microphone diaphragm produces positive voltage on pins 3 and 4 with respect to pin 1 (ground)*

Power Requirements

2 to 10 V; 5 V nominal (pin 2 to pins 3 and 4);Current Drain 40 μA typical

Environmental Conditions

Operating Temperature	: -18 to 57°C (0 to 135°F)
Storage Temperature	: -29 to 74°C (-20 to 165°F))

Cable

Black1.27 m (4.17 ft), attached , two-conductor , shielded , terminated by miniature Connector Type TA4F (: Tan 1.27 m[4.17 ft])

Housing

Microphone: Black ABS thermoplastic case with stainless-steel-mesh grille

Weight

```
Microphone: 16 g (0.57 oz.)
```

*Produces positive voltage at pin 2 of Shure L4/EC4 wireless receiver three-pin connector.

SM93 Specifications

Type Condenser (electret bias)

Frequency Response 80 to 20, 000 Hz , dB/octave below 100 Hz

Polar Pattern Omnidirectional , uniform with frequency

Output Impedance

rated at 150 Ω (90 Ω actual) Recommended minimum load impedance: 800 Ω (May be used with loads as low as 150 Ω with reduced clipping level)

```
Sensitivity
open circuit voltage: -43 dBV/Pa(7 .0 mV)
```

Clipping Level _{at 1 kHz} -18 dBV (0.13 V) minimum

Maximum SPL 120 dB

Dynamic Range (Maximum SPL, A-weighted) 98 dB

Self Noise

A-Weighted	22 dB typical
weighted per DIN	26 dB 45 405

Hum Pickup

-4 dB equivalent SPL in a 1millioersted field (60 Hz)

Signal-to-Noise Ratio

72 dB at 94 dB SPL (IEC 651)

Polarity

Positive pressure on microphone diaphragm produces positive voltage on pin 2 relative to pin 3 of preamplifier output cable connector

Power Requirements

11 to 52 V DC phantom . Protected against reverse voltage application . Current Drain0.33 mA

Environmental Conditions

Operating Temperature	: -18 to 57°C (0 to 135°F)
Storage Temperature	: -29 to 74°C (-20 to 165°F)

Cable

Black1.27 m (4.17 ft), attached , two-conductor , shielded , terminated by miniature Connector Type (TA4F)

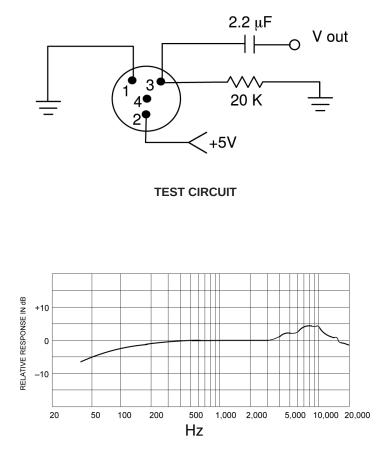
Housing

Microphone	Black ABS thermoplastic case with stainless-steel-mesh grille
Preamplifier	Steel case with non-reflective black finish, black-chrome belt clip

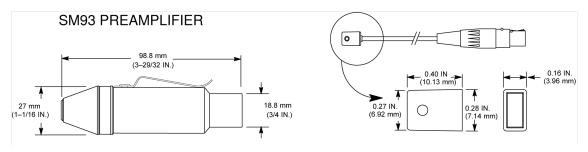
Weight

Microphone	16 g (0.57 oz.)
Preamplifier	: 118 g (4.17 oz.)

^[1]1 Pascal = 94 dB SPL

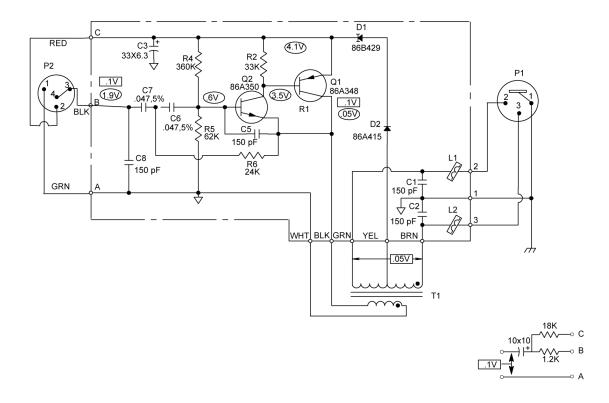


TYPICAL FREQUENCY RESPONSE



SM93/WL93 MICROPHONE





SM93 PREAMPLIFIER CIRCUIT DIAGRAM

NOTES:

- 1. ALL RESISTORS 5%,1/8 WATT, UNLESS OTHERWISE SPECIFIED
- 2. ALL NON–POLAR CAPACITORS IN μF, TOLERANCE 10% AND 50 VOLTS OR MORE UNLESS OTHERWISE SPECIFIED. POLARIZED CAPACITORS SHOWN IN μF x VOLTS. T1 D.C. VOLTAGE A.C. VOLTAGE
- 3. D.C. VOLTAGES MEASURED WITH 11 MEG INPUT VOLTMETER; A.C. VOLTAGE MEASURED WITH 1 MEG INPUT VOLTMETER. VALUES SHOWN ARE TYPICAL AND MAY VARY ± 20%.
- 4. THE FOLLOWING SYMBOLS DENOTE: CASE GROUND CIRCUIT BOARD GROUND 1 3 2 RED BLK GRN 4 P2
- 5. POWER SOURCE IS 21 VDC THROUGH TWO 1.691 KOHM, 1% RESISTORS FROM SUPPLY TO PINS 2 AND 3 OF CONNECTOR P1.
- 6. INPUT SIGNAL OF 0.1V AT 2 KHZ APPLIED TO CIRCUIT BELOW:

Furnished Accessories

Preamplifier (SM93)	90A4360
Black Foam Windscreens (4) for SM93 and WL93*	RK355WS
Black Single Mount Tie-Clips (2) for SM93 and WL93*	RK354SB
Double Mount Tie Clips (2) for SM93 and WL93	RK307DB

Tan Foam Windscreens (2) and Tie Clips (2) for SM93 and WL93**	RK304T
Black Sew-on Mounting Bracket (WL93, SM93)	65A2068A
Tan Sew-on Mounting Bracket (WL93T)	65A2068B
Carrying/Storage Bag	95A2313

*Replacements furnished in multiples of 4.

**RK304 includes 2 tie clips and 2 windscreens.

Optional Accessories

In-Line On/Off Switch

WA360

Certifications

Eligible to bear CE Marking. Conforms to European EMC Directive 89/336/ EEC. Meets applicable tests and performance criteria in European Standard EN55103 (1996) parts 1 and 2, for residential (E1) and light industrial (E2) environments.

The CE Declaration of Conformity can be obtained from:

www.shure.com/europe/compliance

Authorized European representative: Shure Europe GmbH Headquarters Europe, Middle East & Africa Department: EMEA Approval Jakob-Dieffenbacher-Str. 12 75031 Eppingen, Germany Phone: +49-7262-92 49 0 Fax: +49-7262-92 49 11 4 Email: info@shure.de